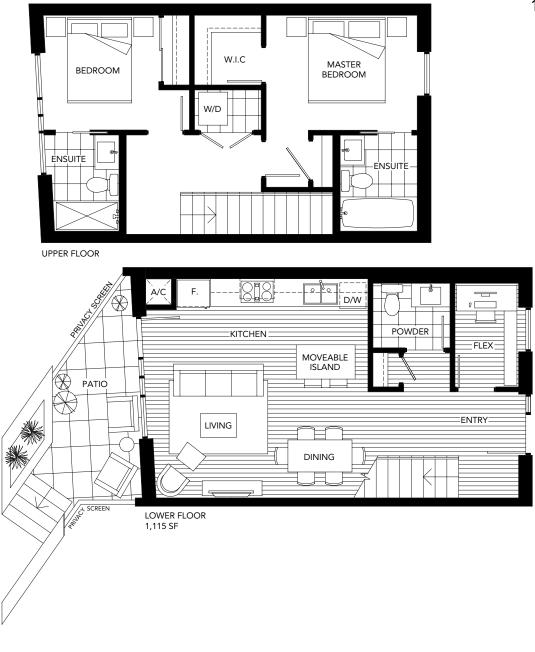
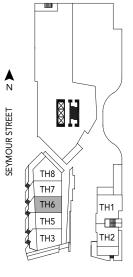


AN ICONIC, ARCHITECTURAL MASTERPIECE.

PLAN TH6 2 BEDROOM + FLEX 1,090 SQFT APPROX.





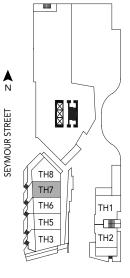
PACIFIC STREET



AN ICONIC, ARCHITECTURAL MASTERPIECE.

PLAN TH7 2 BEDROOM + FLEX 1,140 SQFT APPROX.





PACIFIC STREET



AN ICONIC, ARCHITECTURAL MASTERPIECE.

TH1

TH2



Dimensions, square footage and floor plans are approximate only. Final dimensions, square footage and floor plans may vary and will be determined by final strata plan measurements. Final floor plans may be a mirror image of the floor plans shown above. The Developer reserves the right to make changes to the floor plans, project design, appliances, specification and features. E.+O.E.